

# SDG 6, global processes and UNEP



Food and Agriculture Organization of the United Nations













#### **Sustainable Development Goals**

#### for people, planet, prosperity, peace and partnership



#### Millennium Development Goals (MDGs) vs. Sustainable Development Goals (SDGs)

#### MDGs

- UN-led
- 8 goals and 21 targets, focusing on poverty reduction
- Relevant to low income countries
- 2 water and sanitation targets under MDG 7
- 3 core indicators on water and sanitation
- Monitoring through household surveys

#### SDGs

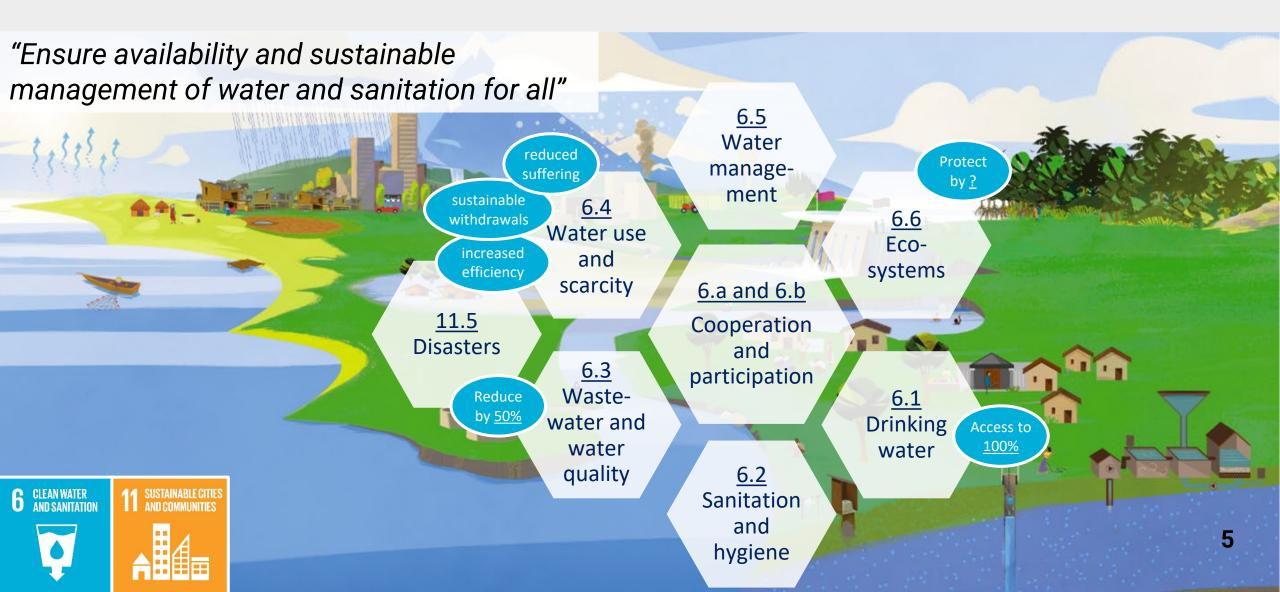
- Country-led
- 17 goals and 169 targets, focusing on the three pillars of sustainable development
- Relevant to all countries
- 8 water and sanitation targets under SDG 6
- 12 core indicators on water and sanitation
- Monitoring by national authorities, feeding into regional and global reporting




#### SDG 6 and the water cycle



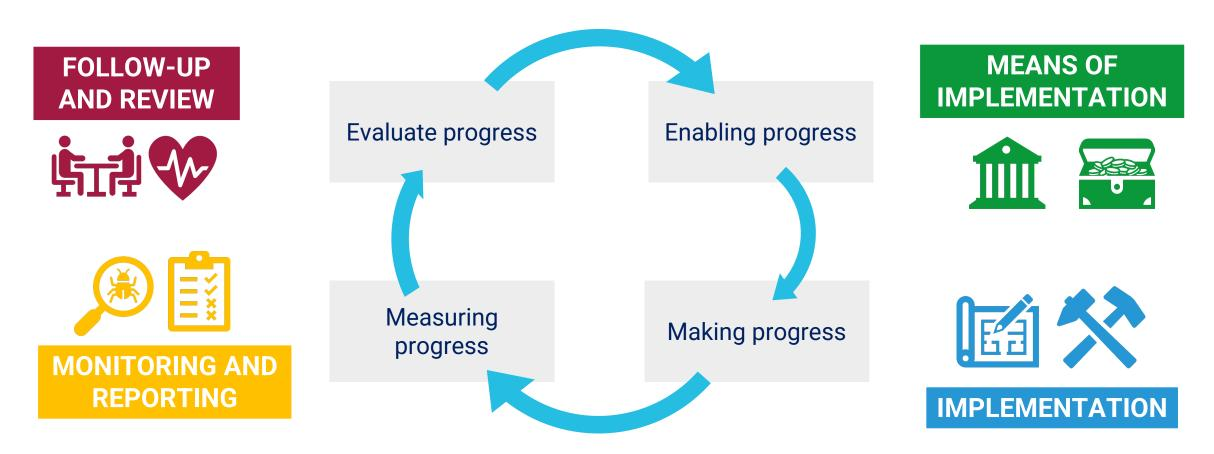
#### SDG 6 and its 8 targets





INDICATORS	CUSTODIANS
6.1.1 Proportion of population using safely managed drinking water services	WHO, UNICEF
<b>6.2.1</b> Proportion of population using (a) safely managed sanitation services and (b) a hand-washing facility with soap and water	WHO, UNICEF
6.3.1 Proportion of domestic and industrial wastewater flows safely treated	WHO, UN-Habitat, UNSD
<b>6.3.2</b> Proportion of bodies of water with good ambient water quality	UNEP
6.4.1 Change in water-use efficiency over time	FAO
6.4.2 Level of water stress: freshwater withdrawal as a proportion of available freshwater resources	FAO
6.5.1 Degree of integrated water resources management	UNEP
<b>6.5.2</b> Proportion of transboundary basin area with an operational arrangement for water cooperation	UNECE, UNESCO
6.6.1 Change in the extent of water-related ecosystems over time	UNEP, Ramsar
<b>6.a.1</b> Amount of water- and sanitation-related official development assistance that is part of a government-coordinated spending plan	WHO, OECD
<b>6.b.1</b> Proportion of local administrative units with established and operational policies and procedures for participation of local communities in water and sanitation management	WHO, OECD

## Iterative process for achieving the 2030 Agenda





## **Processes in need of SDG 6 data**

#### **Global level:**

- High-level Political Forum on Sustainable Development (including in-depth reviews)
  - International Decade for Action on Water for Sustainable Development, 2018-2028
  - Thematic global policy-making organs
    - E.g. UN Environment Assembly, World Health Assembly, Committee on World Food Security, 1HP Intergovernmental Council
- Interlinked global policy processes
  - E.g. Sendai Framework for Disaster Risk Reduction, UN Framework Convention on Climate Change, Kunming-Montreal Global Biodiversity Framework



Development partners and banks

#### National level:

- National target-setting
- Policy development
- Strategy development
- Budget allocations
- Joint Sector Reviews
- Voluntary National Reviews
- Common Country Assessment
- Commitments to Water Action Agenda



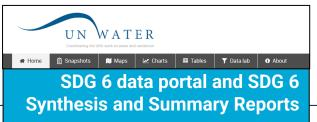




# **Roles and responsibilities for SDG 6 reporting**

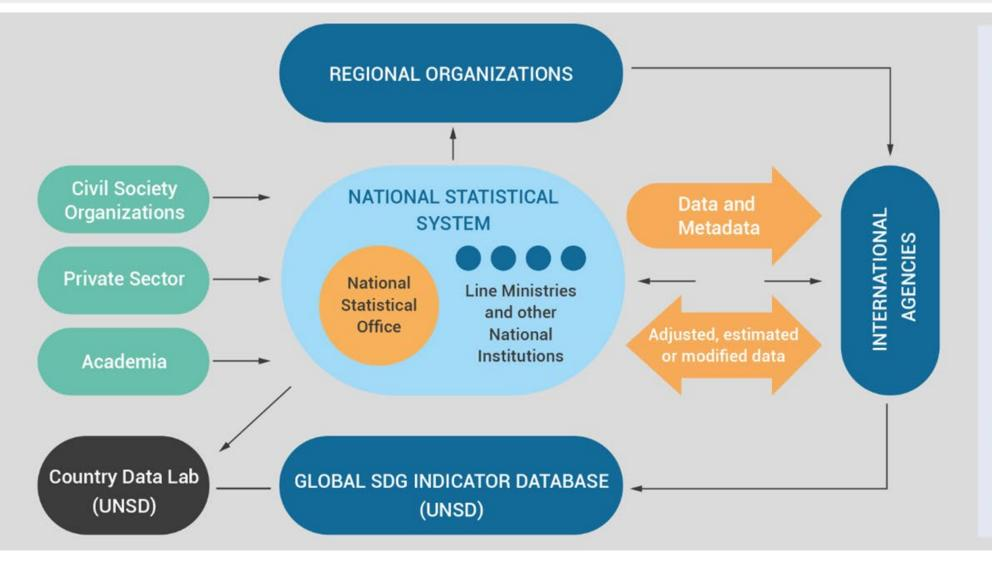
- **Countries**: Collect and make available data for the purpose of global reporting
- Custodian agencies: Compile and verify country data, support countries in their monitoring efforts, develop methodologies
- **Regional mechanism**: Facilitate data transmission from national to global levels as appropriate
- United Nations Statistics Division: Publish data to inform HLPF
- UN-Water Integrated Monitoring Initiative for SDG 6: Gather custodian agencies for SDG 6 indicators, to ensure coherent and integrated efforts







### Data flow in SDG reporting



#### Data flow for SDG 6:

1. Custodian agencies send requests for data to countries (or retrieve it from publicly available official data sources)

**2.** Countries send data to the custodian agency

3. Custodian agencies validate data in consultation with countries

**4.** Countries sign off validated data

**5.** Custodian agencies send validated data to UNSD

6. UNSD publishes the data

## **Global follow-up and review**

#### Global review every year in the High-Level Political Forum (HLPF)

- Annual theme with in-depth review of some SDGs
  - Next SDG 6 in-depth review in 2023
  - SDG 6 Synthesis Report 2023
- Means of implementation and global partnerships: Every year
- Voluntary National Reviews: Each country 2 times during the SDG period



"Follow-up and review processes at all levels ... voluntary and country-led ... the outcome from national level processes will be the foundation for reviews at the regional and global levels ... global review will be primarily based on national official data sources"







# **Results and capacity**building for SDG 6

www.unwater.org



Food and Agriculture Organization of the United Nations











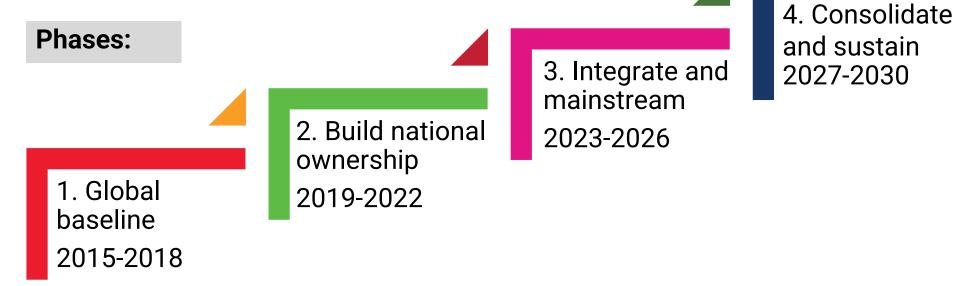




### Purpose and approach 2015-2030

**Goal:** Acceleration of the achievement of SDG 6 on water and sanitation through evidence based policies, regulations, planning and investments

**Purpose:** By 2030, increased availability and holistic analysis of high quality data contributes to better informed water and sanitation policy, regulation, planning and investment at all levels



### **Results to date – Methodologies and tools**

Handback		-		русский Marting Focal Point Data countries Country views ~	base ~				Sustair	ated Monitoring Gu able Development on Water and San ood practices for c monitoring sy	Goal 6 itation ountry	Integrated M Sustainable D	onitorin evelopn	g Guide for nent Goal 6 Sanitation indicators
		icator.	■ Views Camboo Q Find a view	lia AA ∨ ⊗		∱x Name	~	₹Q. Focal point scope	Focal point status	✓ ΞQ Job title	~	EQ Organisation	~	5.5 Bontare
Marr Contraction		Cator.	Brunei Darussalam	6.3	1	с		6.1.1, 6.2.1	Primary	-		-		6.1
	disponibles.	And the second the second seco	Bulgaria		2	N		6.3.2	Primary	C		v	1t	pl the internet
<			Burkina Faso		3	N		6.4.1, 6.4.2	Supporting	C		E	rt	to Manuals
Reporting Guid	delines		Burundi		4	N		6.4.1, 6.4.2	Primary	C		٢	ti	de de mich of de XXX Agenciales SC exceluter en de cada esta esta est Verante 12 de y 2017
			Cabo Verde		5	N		6.5.1	Primary	C	v	N	e	th UN WATER
This section include	es the reporting templates an	ting templates and guidance on how	E Cambodia 🗸	6	N		6.5.2	Primary	C	s	c	n '	w	
	English	Français	Cameroon		7	н		6.5.2	Primary	F		c	<b>э</b>	na ts/Methods
Level 1			Canada		8	н		6.5.2	Primary	C		c	o	sc
Reporting Template			Caymen Islands		9	N		6.5.2	Primary	C	٦	P	i 1	ks
	X	X	Central African Republ	i.	10	н		6.6.1	Primary	C	,	N		1 A 4
			Chad	IC.	11	M		6.a.1, 6.b.1	Primary	C		c		sr a constant
	Level 1 Template	Level 1 Template	Chile		12	N		NSO	Primary	C		٩	ti	la
					13	н		Overall	Primary	C.	۰	٨		m

### Downloads

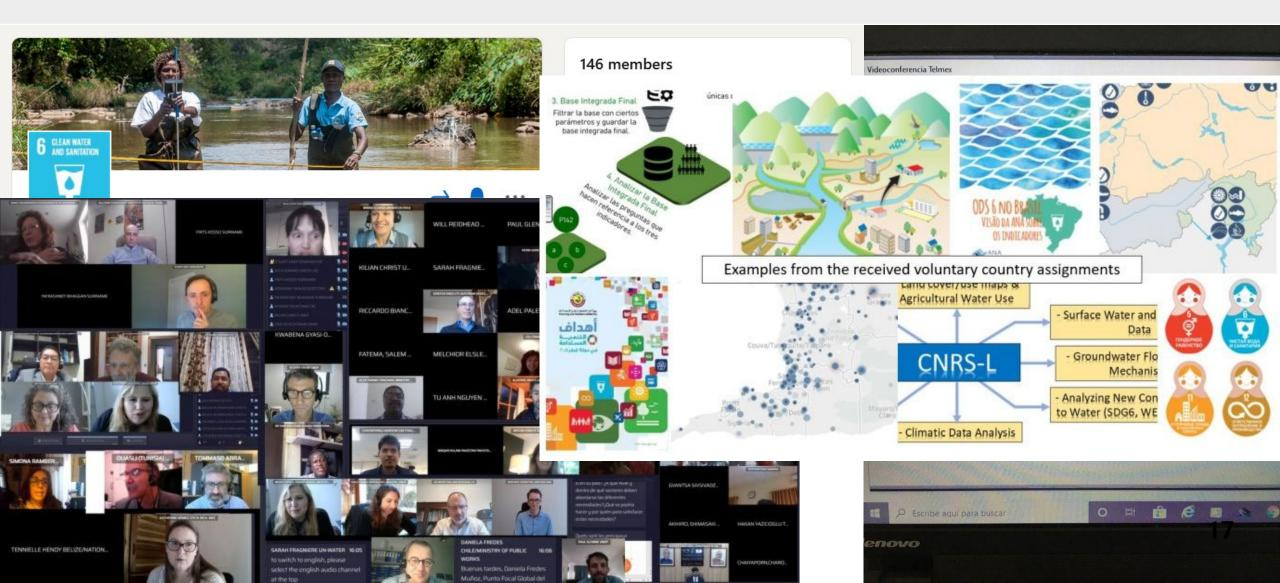
SDG Indicator 6.4.1 - Change in water-use efficiency over time

Download available time series data for all administrative and basin boundaries including for official reporting on SDG indicator 6.6.1.

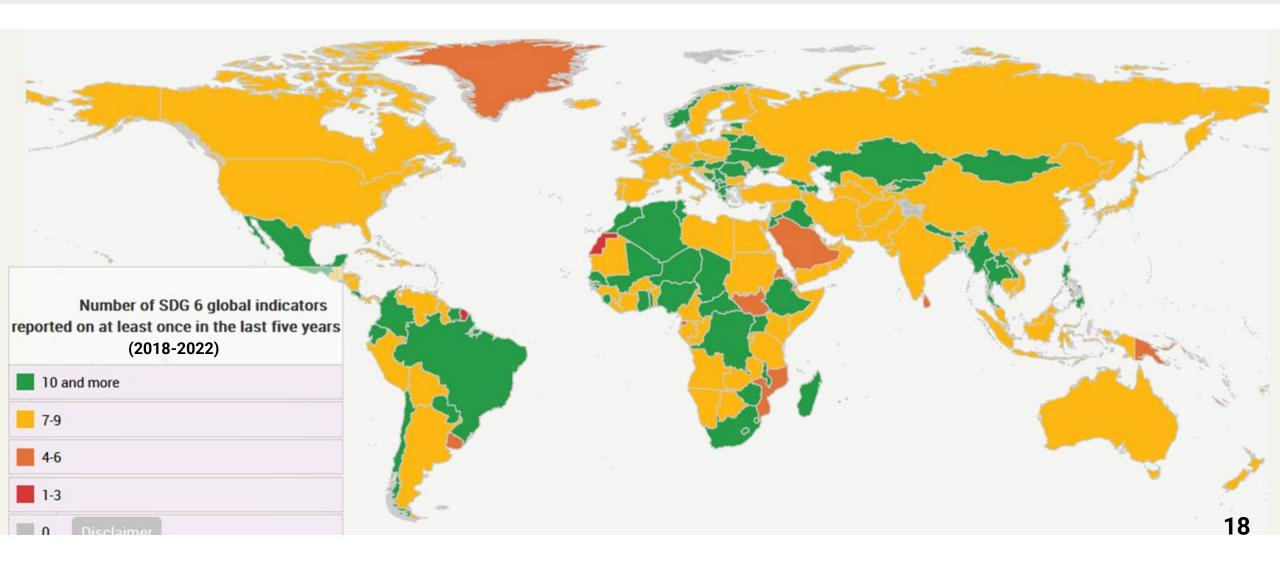
#### **Results to date – Capacity building Phase 1**




### **Results to date – Capacity building Phase 2**



#### **Results to date – Country capacity**



#### **Results to date – Reporting and analysis**




# **Results to date – Input to global policy processes**

2018: "The world is offtrack to achieve SDG 6 on water and sanitation by 2030"

2021: "The world must – on average – quadruple current efforts to have a chance to achieve SDG 6 by 2030"

2023: "Look, progress is possible"







# **Country lessons and** support

www.unwater.org



Food and Agriculture Organization of the United Nations





6

unesco Educational, Scientific and Cultural Organization









### Examples of national data sources and stakeholders

Indicator	Examples of national data sources
6.1.1 6.2.1	National Statistical Office for household surveys and censuses, combined with institutional/utility records
6.3.1	National line ministries and institutions (e.g. for Water, Sanitation, Environment, Health, Public Services, Planning, Housing, Infrastructure, Production), utilities and on-site service providers, National Statistical Office for household surveys and registers of economic activities
6.3.2	National line ministries and institutions (e.g. for Water, Environment, Natural Resources), universities and research institutions, NGOs and citizens' science initiatives
6.4.1 6.4.2	National line ministries and institutions (e.g. for Water, Agriculture and Environment), National Statistical Office
6.5.1	National line ministries and institutions (e.g. for Water, Environment, Natural Resources, <b>Hydrology, Geology</b> ), NGOs, academia and <b>business</b>
6.5.2	National line ministries and institutions (e.g. for Water, Environment, Natural Resources, Hydrology, Geology)
6.6.1	Line ministries and institutions (e.g. for Environment, Water, Natural Resources), universities and research institutions, NGOs and citizens' science initiatives (ground-based surveys), <b>space agencies</b> (Earth observations)
6.a.1 6.b.1	National line ministries and institutions (e.g. for Water, Sanitation, Environment, Health, Public Services, Planning, Finance)

### **Available support to countries**

#### **Guidance on data collection and reporting**

- Monitoring methodologies
- Good practices for country monitoring systems
- Data collection process and timeline

#### Face-to-face support

- Country visits/technical consultations
- Regional/sub-regional workshops
- International meetings

#### **Online support**

- Helpdesk (email, phone, video conference)
- Database with country overall and technical focal points (available for country focal points)
- Webinars
- E-learning courses and tutorials
- Newsletters with regular updates about activities
- Collection of country experience on SDG 6 monitoring and reporting

#### **Data and progress reporting**

- SDG 6 Data Portal
- Indicator-specific data portals
- Earlier indicator progress and synthesis reporting

<u>https://www.unwater.org/our-</u> work/integrated-monitoring-initiative-<u>sdg-6</u>